## GEORGE BARNSDALE

Est. 1884









The definition of excellence!









## Innovative solutions are in our DNA

Ever since my Great Great Grandfather George Barnsdale started the business more than a century ago, we've been leading research into timber windows — refining and re-engineering our windows and doors to be the best on the market today. It's what we do....it's in our DNA! >>

Tom Wright, Managing Director, George Barnsdale

## Helping to shape the industry

Stephen Wright is a former

President of the British
Wood Federation and a
current Board member.
He was also one of only two
UK representatives on the
EU SERVOWOOD project.
We have also been involved
in other pan-European
studies, including a study into
modification of timber with
vegetable oil, and the Click
Design project which aims to
develop methods of assessing
service life performance.

## Manufacturing for the future

Since the turn of the century we have invested heavily in our manufacturing technology and processes. Coupled with this our collaboration with the BRE (Building Research Establishment) has led to a number of factory developments, including the introduction of factory humidification (we are still one of the few companies that have this).

We also introduced a fully integrated software system and a state of the art paint facility. Further research with the BRE led to an innovative system to enhance the life of our insulated glazing units.

#### Launch of on-site R&D centre

In 2017 we opened the doors to our on-site research and development test centre where we test for air permeability, water tightness, resistance to wind, salt spray testing of ironmongery and long term IGU (Insulating glass unit) testing. With regard to acoustics we have an ongoing programme of research providing a sizeable catalogue of data that we can draw on to advise our customers. In 2019 additional test equipment was installed for enhanced security testing.

## Continually moving forward

We have just achieved the highest classification of BS6375 Part I for air permeability for our patented sash window seal, meaning our sash windows are now just as air tight as the best casement windows.

We are also testing putty systems and astragal bars on our historic range. To ensure optimal performance we are also researching the installation process.

## Leading the way from the start

Established in 1884, George Barnsdale has a long history of designing and re-engineering timber windows.

Born innovators, we are a family firm that has been at the forefront of research since Fred Barnsdale first led the development of BS644 British Standard for Timber Windows in the 1930s.

## Powering into the future

After WWI we installed a huge array of the latest woodworking machinery. In 1924 electricity was installed to reduce our reliance on steam power.

## Improving performance and customisation

In 1989 we designed a new window range with a Government grant improving draughtproofing and adding a wide range of options to customise.

Preparing for the

new millennium

During the 1990s we were

the first UK window joinery

company to install CAD and

state of the art automation and

period that we became one of

the first window companies to

manufacture internal beading

which improves performance,

security and weathering.

CNC machinery providing

processes. It was during this

## Expanding our focus

In order to provide a full product and installation service, in 2002 we established our dedicated commercial arm.

We at George Barnsdale are exceptionally proud of our products. For more than 135 years my family has been manufacturing wooden windows and doors on the same site in Lincolnshire. Throughout this time, we have led the way in innovation, craftsmanship and attention to detail. Such devotion to our craft is what has enabled us to stand the test of time, just like our products! Tom Wright









#### So what makes our windows and doors so special?



Very few window manufacturers understand timber windows like we do. We have been researching ways to refine and perfect our products since the earliest days when we were involved in establishing BS644, the British Standard for wooden windows. We continue to work on UK and Pan-European research projects and even have our own on-site test centre where we developed our patented sliding sash seal to overcome the age old problem of air leakage between sashes.



Whether you want a black sliding sash window with hand drawn glass for a historic building or a hexagonal shaped pivot window for a traditional building, we can design a product that is as unique as your home.



Whether you are an expert on U values or a whizz on wind speed data and acoustic decibels, we have the data you are looking for. If U values don't mean very much to you and you simply want to know that your windows will keep you warm and cosy, keep you and your family safe and secure and provide you with peace and quiet, you can be assured that we have done all the relevant testing and only specify the very best solutions to your requirements.



Our windows and doors incorporate multiple locking points as standard, are certified to the PAS 24 and the police Secure By Design standards and meet the requirements of Part Q building regulations.



Our products are made using carefully selected FSC<sup>®</sup> certified timber and specially applied coatings in a humidity controlled factory. This ensures our products are long lasting with minimal maintenance.



Glazing plays an extremely important role in the overall performance of a window. Our stringent Glazing Visual Standard far exceeds that of the Glass and Glazing Federation, the industry standard.



Through combining highly sophisticated machine tooling and hand-finished workmanship we can ensure the highest levels of quality. All of our products are manufactured to the finest tolerances. Joints fit perfectly and seals are located with absolute accuracy to ensure the finished product is robust, weatherproof and aesthetically pleasing.



Whether you have a listed property or a contemporary city apartment, the effort and attention to detail that we put into all our designs mean our products will elegantly fit into your home whatever the style or era it comes from. Since they are bespoke, our products can be adapted to suit the requirements of your architect, planning department or conservation officer.



There are guarantees and there are George Barnsdale guarantees. Due to the efforts we go to in order to ensure our products perform exceptionally well and last more than 60 years, we are confident offering the most robust guarantees available. Our materials manufacturers also back our guarantees providing an extra level of assurance, although we have been around for I 35 years and plan to be around for a further I 35! We'll be here if you need us.





#### We love the environment

We have always made our products from timber and our commitment to the environment extends beyond the FSC® certified timber we source and our sponsorship of the Woodland Trust. Environmentally friendly methods have been integrated throughout our Lincolnshire based site. We employ local people, many of whom cycle to work and we encourage the 3 r's of reducing, recycling and reusing.

Some of the initiatives we have implemented in the factory include:

#### **Reducing Waste**

We work tirelessly to minimise the amount of waste sent to landfill:

- As part of our procurement process we only purchase specific lengths of our softwood timbers to help reduce waste;
- Through our automation process, the software system will match the timber dimensions for product manufacture automatically, ensuring only the correct length of timber is selected from storage (softwood);
- With a 300kw boiler on site, any excess timber is used to heat the factory and offices;
- Any remaining timber matter is then converted into briquettes which are sold to local residents for use in wood burning fires;
- To reduce paint waste we purchase the majority of our paint in 1,000 litre intermediate bulk containers and mix individual colours in house;
- All other waste is segregated for recycling.

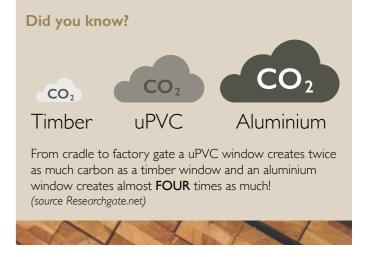
#### Saving energy through good design

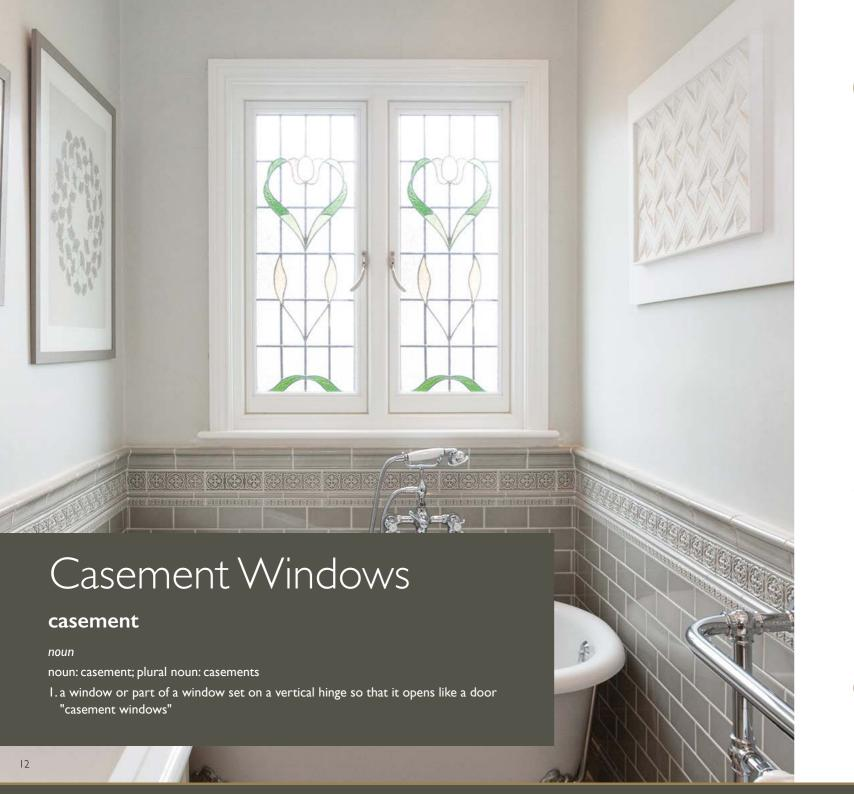
Timber is a natural insulator and, when coupled with high performance glass, offers excellent insulation against heat loss. In the design of our product range, we strive to optimise this natural potential. We were the first UK timber window and door manufacturer to produce an A rated timber window and are dedicated to having the widest range of energy rated timber products in the country. As well as excellent thermal performance, we design our products to last with little maintenance. This means that the production inputs are recovered many times over.

#### **Energy Consumption**

We continuously strive to reduce our consumption of fossil fuels:

- Solar panels are installed on the roofs of our offices and factory. On average, over the course of a year, this produces 90kw per hour which is enough to power 21 homes;
- The factory's humidity control is delivered through a high pressure water system, which saves energy;
- Our main compressor is electronically controlled to reduce energy consumption;
- Similarly, each motor in our extraction system is electronically controlled to reduce energy consumption;
- Most of our lighting uses the most efficient LEDs currently available and turns off automatically when not required.









#### Acoustic performance

Great performance as standard and extensive test data to guide specification for optional enhanced acoustic performance



#### Security

Tested to PAS 24 and to meet the requirements of Secured by Design



#### Sustainability

Environmentally friendly designs, materials and processes



#### Glazing

Single, double or triple glazing options



#### Draught proofing (Wind load)

Dual seal design provides excellent draught proofing

Find out further details on our website







Casement windows are standard in millions of homes but ours are anything but ordinary. Available in a wide range of shapes and sizes, with or without glazing bars in any colour you can think of, they offer exceptional performance and beauty in equal abundance. Whether you live in an historic Grade II listed building or a contemporary new build, an Edwardian terrace or a medieval church conversion, our casement windows can be designed to match your requirements and that of the planning/conservation officers.

I am delighted with my bespoke arched window which cost less than I was expecting.

0











### Menders

This stunning new build property is situated in a quintessentially British rural location close to a conservation area where many properties are listed. The homeowners wanted to ensure their home was sympathetic to the history of the area and requested the Tudor period farmhouse style windows and solid oak entrance door. Alongside the more traditional style windows is a more contemporary French doorset painted in graphite and set elegantly behind a glass balustrade, thus maximising the stunning views. This home is a perfect example of the fusion between traditional aesthetics and modern design that George Barnsdale does so well.





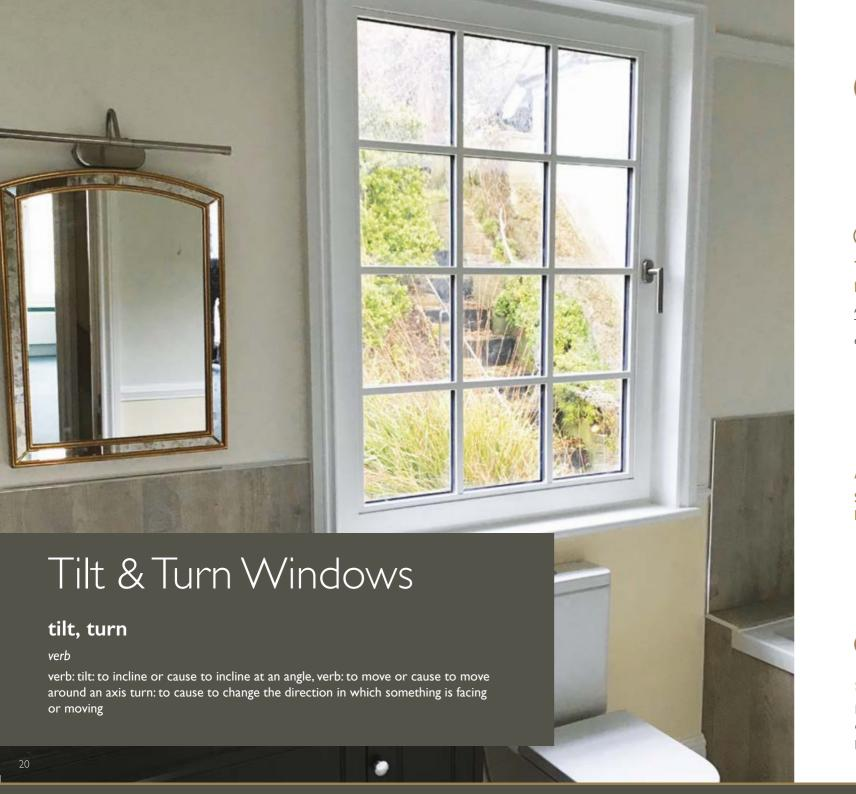


I love my door, it's beautiful with solid craftsmanship.















These windows are designed to provide exceptional versatility and performance. Incorporating a dual hinge system, the window opens into the room from either the side or the top, making them ideally suited to buildings with external shutters. Period properties can opt for our Traditional tilt & turn which has been adapted to remain in keeping with the original aesthetic of the property.

Rotating the handle by 90 degrees allows the window to tilt open for ventilation purposes.

#### Turn

Rotating the handle by 180 degrees allows the window to turn inwards. This enables easy cleaning of the outside glass and frame.

Limitless colour options available

We can match to any colour from any paint range, so you will be sure to find the perfect solution for your home.

> Pale Green RAL 6021



The windows are absolutely perfect, the quality and appearance have actually exceeded our expectations.













#### Weather rating

Tested to exposure category 2000 – the highest classification



## Thermal - performance

A rated as standard; Triple glazed options available



#### Security

Tested to PAS 24 and to meet the requirements of Secured by Design



#### Sustainability

Environmentally friendly designs, materials and processes



## Acoustic performance

Great performance as standard and extensive test data to guide specification for optional enhanced acoustic performance



#### Astragal bars

Available in a range of widths and styles



#### Accoya<sup>©</sup> linings

For added durability where it's needed



## Draught proofing (Wind load)

Dual seal design and unique patented sash seal both provide excellent draught proofing








Sliding sash windows have a timeless appeal and are ideal for period properties as well as traditional style newer homes. Featuring a choice of beautiful sash horns, astragal bars and elegant ironmongery, they offer ultra high performance on a par with the best casement windows.


Our range of historic windows is designed to satisfy planners with the option of single or slimline double glazing, various design options and our smooth cord and pulley system to assist you with your sympathetic replacement. If you don't have to adhere to strict planning rules but still wish to incorporate the charm and character of a sliding sash window you can opt for our spiral balance system which is ideal if you have a narrower window opening.





Sliding sash windows formed a core part of this transformation at the Ropewalks area of Liverpool, a beautiful Grade II listed Georgian building that has been converted into apartments and penthouse duplex apartments.













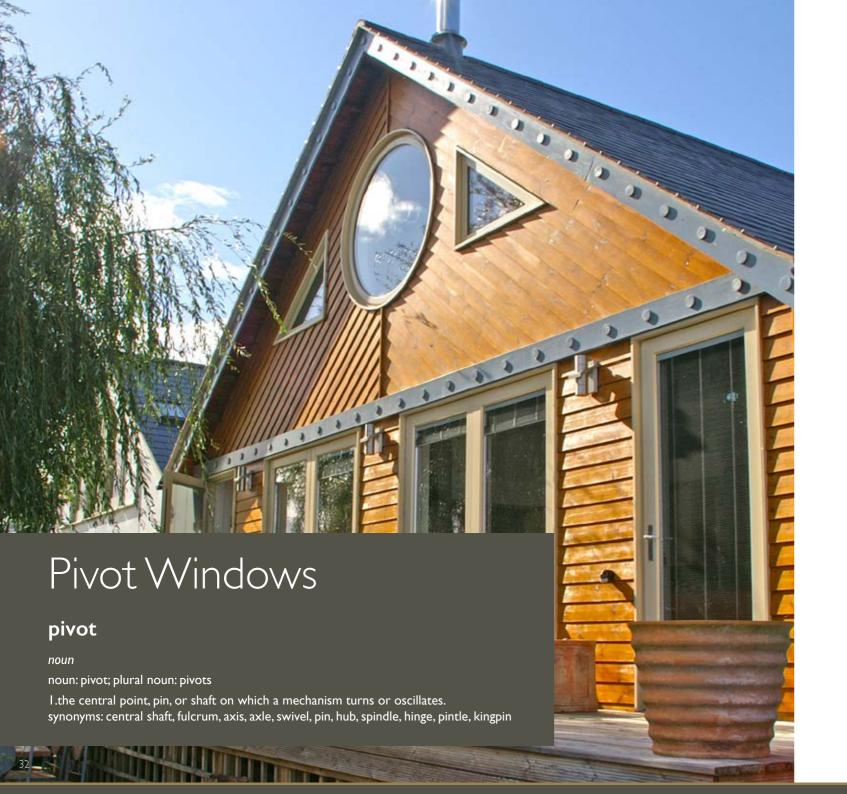


I love the fact that my windows were made in Britain. They are beautiful and do a fantastic job, the house is transformed.











#### Weather rating

Tested to exposure category 2000 – the highest classification



## Thermal performance

A rated as standard; Triple glazed options available



#### Astragal bars

Available in a range of widths and styles



#### Sustainability

Environmentally friendly designs, materials and processes





## Acoustic performance

Great performance as standard and extensive test data to guide specification for optional enhanced acoustic performance



#### Security

Tested to PAS 24 and to meet the requirements of Secured by Design



## Draught proofing (Wind load)

Dual seal design provides excellent draught proofing Pivot windows mean I can more easily clean them myself. They work brilliantly and look great.









Our pivot window offers a simple opening mechanism that enables the window to turn 180 degrees and enables easy cleaning of the window from within the property. Extremely robust, the system will support a range of shapes and sizes where it is possible to have a single sash measuring up to  $23 \times 2.2m$  and weighing up to 200kg.







#### Weather rating

Tested to exposure category 2000 – the highest classification



## Acoustic performance

Great performance as standard and extensive test data to guide specification for optional enhanced acoustic performance



#### Choice of profiles

Whether you want thick or thin we can implement what you want



#### Sustainability

Environmentally friendly designs, materials and processes





#### **Smooth operation**

Featuring an innovative track system with concealed rollers, the window opens and closes smoothly with minimal effort



#### Historic option

Available as historic option ideal for listed and conservation properties



#### Security

Tested to PAS 24 and to meet the requirements of Secured by Design



## Draught proofing (Wind load)

Dual seal design provides excellent draught proofing















# Limitless colour options available We can match to any colour from any paint range, so you will be sure to find the perfect solution for your home.

Night Blue RAL 5022



Bay windows are an attractive feature in many homes, flooding them with light and giving smaller rooms a more open, spacious feel. Available in casement or sliding sash with optional bars, they can be made up of multiple panels creating the impression of a curve or more angular shape as required.

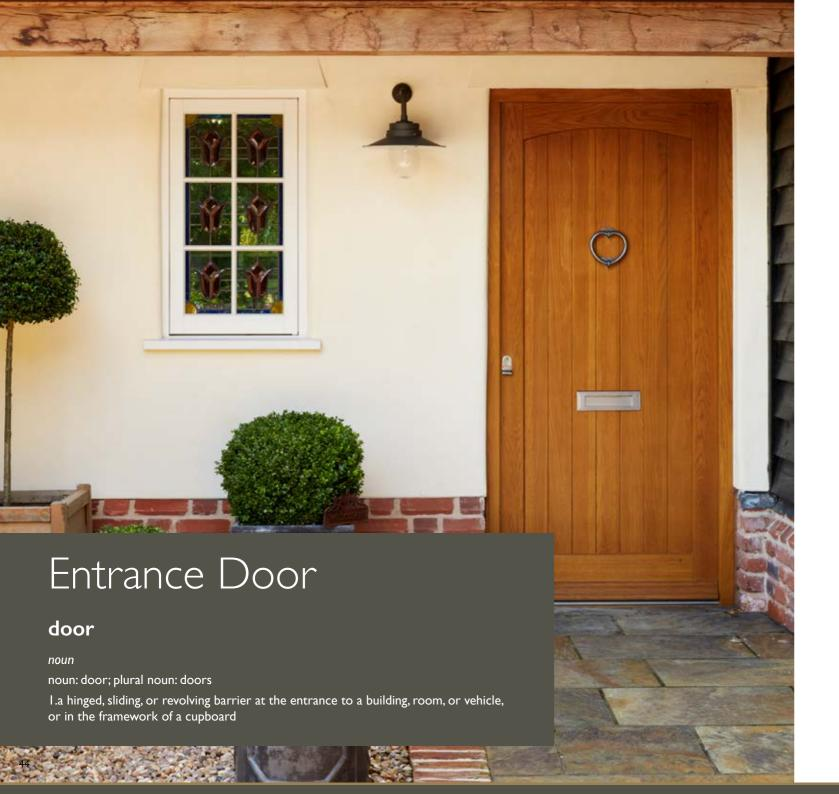








The windows are absolutely perfect, the quality and appearance has actually exceeded our expectations.





#### Weather rating

Tested to exposure category 2000 – the highest classification



#### Security

Tested to PAS 24 and to meet the equirements of Secured by Design as standard



## Security laminated glazing

For improved acoustic performance and safety



#### Sustainability

Environmentally friendly designs, materials and processes

Find out further details on our website



#### Adjustable hinges

Finest adjustments to ensure optimal fitting, closing perfectly all year round



#### **Acoustic performance**

Great performance as standard and extensive test data to guide specification for optional enhanced acoustic performance



#### Thermal performance

A rated as standard; Triple glazed options available



## Draught proofing (Wind load)

Dual seal low threshold provides performance with only a 15mm step



Our entrance doors exude an air of quality, are extremely high performing and come with multipoint locking systems and are security tested to PAS 24 and Secured by Design. Our doors come in hardwood as standard with multiple stains and standard colours as well as a comprehensive colour matching service. No matter what period your property, we have front doors to suit your needs, whether the building dates back to historic times or is a contemporary new build.









We offer a number of obscure glass options to help retain privacy, in addition to etched, sandblasted and stained glass.





4/





49

Security

Tested to PAS 24 and to meet the requirements of Secured by Design

Adjustable hinges

Finest adjustments to ensure optimal fitting, closing

perfectly all year

Draught proofing


(Wind load)

Dual seal design

provides excellent

draught proofing

round





Our traditionally styled single doors are a perfect addition to the side and rear of any property. The stable door design replicates the traditional, barn-style entrance and is especially suited to cottages and farmhouses.

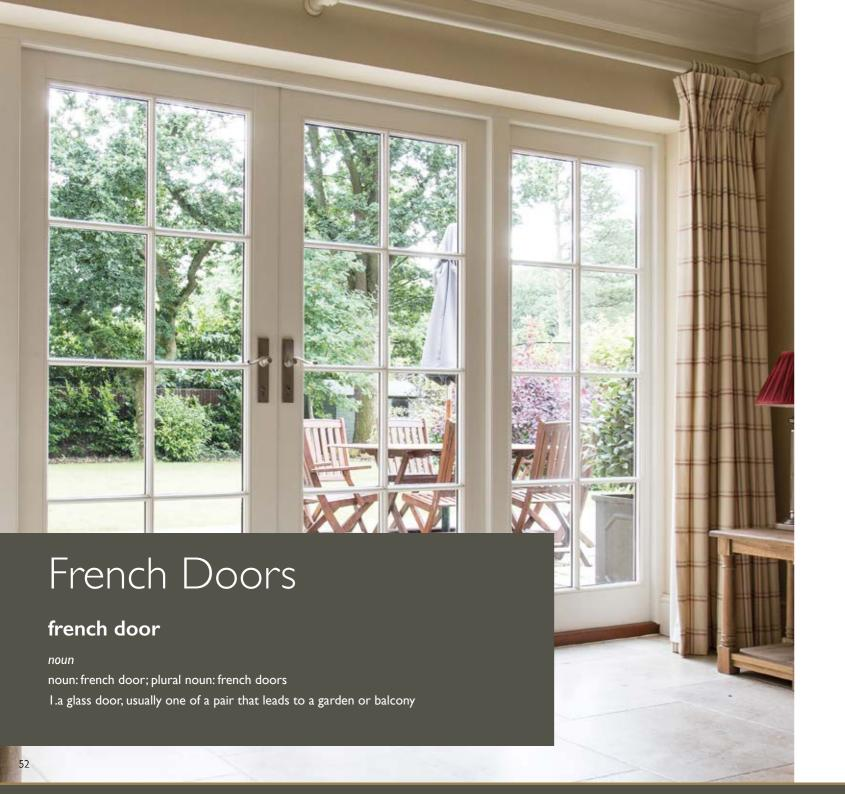


We can provide dual colour windows and doors with a different colour inside to out or frame to sash.

Pale Greer RAL 6021 Traffic White RAL 9016









## Security

#### Tested to PAS 24 and to meet the requirements of Secured by Design



#### Handles

Available as both a one or two handle option



#### Acoustic performance

Great performance as standard and extensive test data to guide specification for optional enhanced acoustic performance



#### Thermal performance

A rated as standard; Triple glazed options available



#### Draught proofing (Wind load)

Dual seal meeting rails provide performance that matches single doors



#### Security laminated glazing

For improved acoustic performance and safety



Weather rating

Tested to exposure

category 2000 – the

highest classification

#### Adjustable hinges & concealed restrictor

All outward opening French doorsets are fitted with a restrictor to limit opening to 90 degrees to prevent damage from the door being blown in the wind. Finest adjustments can be made to ensure optimal fitting, closing perfectly all year round



#### Sustainability

Environmentally friendly designs, materials and processes



Find out further details on our website











I am very happy with
George Barnsdale – this was
my second set!

French doors provide a timeless appeal and are a beautiful enhancement to any traditional or modern home. They offer an effortless link between home and garden and have an undeniable charm and simple elegance.

Our French doors have multipoint locking systems that provide exceptional levels of performance (tested to PAS 24 and to meet the requirements of Secured by Design) and can be supplied single or double glazed with putty glazing for listed/conservation properties. We also offer a choice of either one or two handles.



## Corfe Castle

Situated at the foot of Corfe Castle is this beautiful Grade II Elizabethan home with stunning views of the castle and beyond. Since it is in a Conservation area, the property required new windows and doors that were sympathetic to the surroundings and our historic products perfectly achieved this. Designed to closely replicate the originals, the windows and doors were putty glazed with a mixture of single, narrow cavity and acoustic glazing.







We are extremely happy with our new windows and doors, they look beautiful and totally in keeping with the house. They combine the historic look with highly functional and easy to use internal locks and handles. We would happily recommend George Barnsdale windows to other people.













Great performance as standard and extensive test data to guide specification for optional enhanced acoustic performance



A rated as standard; Triple glazed options available



laminated glazing

Option for improved acoustic performance and safety



Sustainability Environmentally

friendly designs, materials and processes





#### Draught proofing (Wind load)

Dual seal design provides excellent draught proofing



#### Security

Tested to PAS 24 and to meet the requirements of Secured by Design



#### Adjustable hinges & magnetic catches

Allow doors to slide and lock smoothly all year round




#### Weather rating

Tested to exposure category 2000 – the highest classification









Our bifold doors are elegant, incredibly secure and glide better than almost any other on the market. Available in a range of standard or bespoke colours, they have low profile aluminium thresholds to provide an uninterrupted transition between your home and outdoor space.

With weather seals incorporated into the door leaves and within the track, the thermal and weather performance is also exceptional. Double and triple glazing is available with some designs allowing acoustic glass options. Choose from inward or outward opening and consider dual colour if you fancy having a different colour inside to out.





Door Configurations

We can manufacture to any design specification, offering a wide range of configurations, meaning that we can meet any bespoke needs.







## Leyburn

Situated near Wensleydale, this characterful farmhouse and barn recently underwent an extensive renovation. In a bid to maximise the stunning views, the homeowners opted for large bi-fold doors and fully glazed side doors that beautifully frame the views over the fields of poppies and wild flower meadows.

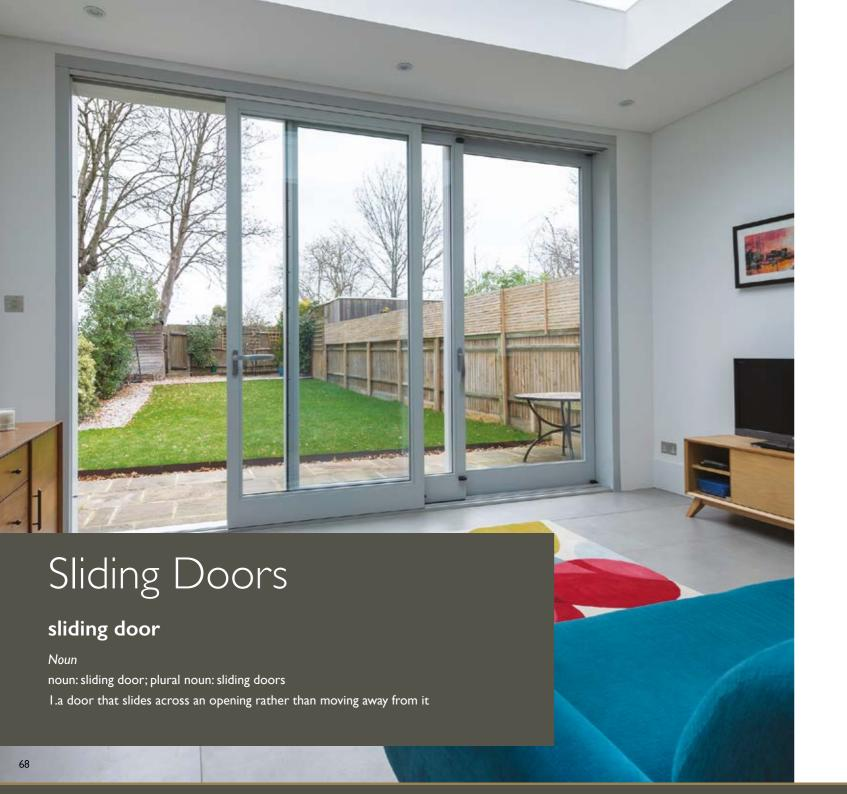
Alongside this, the couple chose a mix of spiral balanced sliding sash windows and traditional flush casements which successfully marry the traditional style of the farmhouse with the more contemporary style of the barn conversion.







We are really pleased with the windows and doors, not only do they look amazing, but they also perform exceptionally well, which is important to us living in an exposed area of North Yorkshire! I love the fact that I don't have to repaint them for at least ten years.





Great performance as standard and extensive test data to guide specification for optional enhanced acoustic performance



The specialist handle enables the door to be locked with a 10mm gap



Security laminated glazing

Option for improved acoustic

performance and safety

A rated as standard; Triple glazed options available

**Thermal** 

performance

to provide secure ventilation





Draught proofing (Wind load)

Dual seal design provides excellent draught proofing



Security

Tested to PAS 24 and to meet the requirements of Secured by Design



Sustainability

Environmentally friendly designs, materials and processes



Weather rating

Tested to exposure category 2000 – the highest classification



The great advantage of sliding patio doors is the extent of uninterrupted glass that they allow when closed. This results in increased natural light and an unobstructed view of the outside landscape. Our highly insulated threshold also significantly reduces the chance of condensation.

A range of options are available including soft close mechanisms, low threshold cills for seamless transition, motorised operation & electronic locking. We are also able to accommodate sash weights up to 400kg.





## Tilt & Sliding Door

With the ability to provide ventilation without having to slide the entire door, our tilt & sliding doors offer outstanding functionality and flexibility. This makes the doorset the perfect solution for Juliet balconies where ventilation and uninterrupted views are the main priorities.

Rotating the handle anti-clockwise by 90 degrees allows the top of the door panel to tilt inwards, providing an opening for ventilation. For security the handle can be locked in this position.





## Limitless Paint & Stain Options

#### Timber windows and doors in any colour you like but always green

Whatever colour you envisage for your beautiful new eco-friendly windows & doors, we can mix the paint and create any colour you desire, but if you need some inspiration we offer a range of standard finishes which are a collection of our most popular paint and stain colours:



Pure White

Light Ivory







**RAL 7033** 



**Dusty Grey** 

**RAL 7037** 



Traffic White

RAL 9016





Moss Grey

**RAL 7003** 

**RAL 9010** 



**RAL 1015** 



**RAL 9001** 



**RAL 1013** 









Pale Green

**RAL 6021** 



Slate Grey

RAL 7015



Tarpaulin Grey RAL 7010

Anthracite Grey **RAL 7016** 

let Black **RAL 9005** 

Blue\* BS18E50

**RAL 7032** 



**RAL 5022** 







May Green\* **RAL 6017** 



RAL 1021

Yellow Orange\* **RAL 2000** 



**RAL 3015** 

Traffic Red\* **RAL 3020** 



Purple Violet\* **RAL 4007** 

Light Oak (shown on Grandis Hardwood)

Natural Oak (shown on European Oak)



Dark Oak





Mahogany (shown on Grandis Hardwood)



Walnut (shown on Grandis Hardwood)



Ebony (shown on Grandis Hardwood)

If the colour you're looking for is not included in our standard range, we can offer thousands of other options from the RAL Classic, Design and Effect ranges, as well as British Standard and NCS colours. We also offer complementary colour matching of all leading manufacturers' paint ranges. Ensuring you get the perfect colour for your home!

Limitless colour options available

Natural Oak Teak (shown on (shown on (shown on Grandis Hardwood) Grandis Hardwood) Grandis Hardwood) Please be aware colours can look different on screen and in print. Before making a final decision, please ask for a sample.

\*matching trickle vents incur additional costs

Black Grey

RAL 7021









#### Our Four Stage Paint Process

The type of coating and how it is applied significantly contributes to the longevity of any timber window or door. To avoid any timber window or door requiring laborious annual maintenance, we have spent years researching the application of timber coatings.

The outcome is a sophisticated coating system and the best possible environment for coating application. Our advanced four stage coating system provides maximum protection to the timber, whilst allowing it to breathe and let its natural beauty show through:

1

Surfaces are prepared and a basecoat preservative applied using the flowcoating machine where products are deluged with preservative.



Mid flow coat of preservative applied to penetrate drain holes and joints – Left in a moist flash off area to allow time for the preservative to penetrate the timber fully.



Following the denibbing (smoothing) and sealing of all V joints and exposed end grain seals, a mid coat of micro porous paint is applied by the robotic paint system.



Top coat of micro porous paint applied by robot to give a long lasting finish. The drying process begins in a flash off area to allow the paint to settle before it enters the drying tunnel.

It was difficult to find the right windows to complement the architectural design which contains classical stonework. The windows exceeded my expectations of quality and are a perfect match to my requirements.





We can provide dual colour windows and doors with a different colour inside to out or frame to sash.

Dual colour enables your windows and doors to complement the interior of your home, whilst reflecting the character of the exterior. Whether you have a traditional cottage or are looking for a contemporary twist you can match the paint to suit your home.



## Approved Partners

We know that replacing wooden windows and doors can be a big undertaking. To make the process as simple and as pain-free as possible we offer a localised service through an ever growing network of local Approved Partners that provides exceptional craftsmanship and outstanding customer service.

#### Our localised service

Specially selected for their ability to deliver a service that matches the quality of our wonderful windows and doors, our Approved Partners have all the necessary accreditations and insurance requirements you'd expect from a premium window and door manufacturer.

#### Our Approved Partners are committed to delivering to you:

- Exceptional craftsmanship
- Outstanding customer service
- Excellent aftersales service
- All required accreditations and insurance requirements

#### How we work with you

When you make an enquiry, we will put you in touch with your local Approved Partner, who will offer a complete start-to-finish service.

To make sure you get exactly the wooden windows and doors your property deserves, our local Approved Partner will work with you every step of the way. This includes:

- Advice on product specifications and period features relevant to your home
- Guidance on building regulations and planning authorities
- On-site measurement
- Installation
- After sales support
- Book an appointment

If you're ready to discuss your new George Barnsdale wooden window and doors we can arrange for a local Approved Partner to visit and discuss your plans in further detail.











# Our products are 100% made in the UK

We are proud to be one of very few timber window and door manufacturers to still manufacture 100% of our products in the UK and we encourage our customers to visit our factory in Lincolnshire to witness first hand the way we work.

With our own on-site research and development unit and state of the art technology, you can be assured of getting the very best products that look and perform to the highest standards. Alongside this, our commitment to environmental sustainability can be seen throughout the site, from the solar panels on the roof to the laser precision cutting machines that minimise waste and the heating system that is fuelled by timber off cuts and many more initiatives.









#### excellence


noun

noun: excellence

the quality of being outstanding or extremely good "awards for excellence"

synonyms: distinction, quality, high quality, superiority, brilliance, greatness, merit, calibre, eminence, pre-eminence, supremacy, peerlessness, transcendence, value, worth;

<sup>®</sup>George Barnsdale. All Rights Reserved. Please note, due to the continuous development of our range of timber windows and doors, we reserve the right to make changes to specifications which means that the detail in this brochure may not be entirely current. Please check our website for the most up-to-date specifications.



t. 01775 823000 e. enquiries@georgebarnsdale.co.uk w. georgebarnsdale.co.uk

a. High Street, Donington, Spalding, Lincolnshire, PEII 4TA 💆 🖪 🌀 🍥







